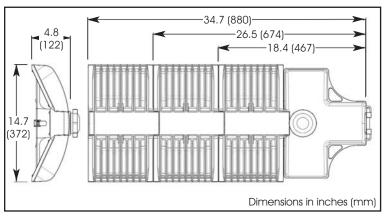




StreetSense[™] Series LED Street Light







Certifications and Ratings:

- UL1598
- CSA C22.2 #250 IP 66
- **IDA Dark Sky**

Compliances:

RP-8-00

Test Reports:

- IM-79
- LM-80

Features & Benefits:

- Instant on/off response
- **Environment friendly**
- Resistant to shock and vibration
- 70% lumen maintenance over 80,000 operating hours
- Built-in thermal overload protection circuitry
- Built-in surge protection circuitry

Accessories (ordered separately):

Photo Controller - part number - SLPC01R

A new direction in roadway lighting

Representing the latest innovation in LED roadway and area lighting, the new Dialight StreetSense™ Series LED Street Light features Dialight's exclusive optics technology for precision light placement along with maximum energy efficiency and reliability for ultra-low total cost of ownership over the lifetime of the fixture.

Mechanical Information:

Fixture Weight: See ordering info below

Mounting: Accommodates a 2" IP (2.375" OD) pipe. Provision for adjustment of +/- 5° in 2.5°

increments

Electrical specifications:

100-277V AC Operating Voltage:

Total System
Power Consumption: See ordering info below

LED Drive Current: 348mA

Operating Temp: -40°F to 165°F (-40°C to 74°C)

Noise Requirements /

FCC Title 47, Subpart B, Section 15, class A device. RF Immunity; 10V/m, 80MHz-1GHz

ANSI C136.2 (600V classification) Transient Protection:

Dielectric and Transient voltage withstand tests

<15% (100 - 240V AC) <20% (277V AC) THD:

Power Factor: >0.95

Material:

EMC:

Housing: Cast aluminum housing with terminal block for

up to 6AWG wire. Unique hinged grey polycarbonate bottom cover provides tool less access to terminal blocks and pole fittings for

quick and easy luminaire mounting

Finish: Polyester / epoxy powder coat grey. Standard

(Other finish options available on request.)

Lens: UV and abrasion resistant polycarbonate cover

lens (Glass lens options available on request.)

Standard NEMA three prong twist lock, socket with shorting cap, as per ANSI C136.10 Photocontroller Socket:

Photometric Information:

72 (cool white) 75 (neutral white) CRI (typ):

6,000K (cool white) 4,300K (neutral white) CCT (typ):

Optics:

(Types II, IV, V available on request)

| Part Number | Total System Power Consumption (W) | CCT (typ) | Initial Fixture Lumens | Lumen Per Watt | BUG Rating | Fixture Weight (lbs) | EPA (SQ. ff) | Dimensions (inches) |
|-------------|---------------------------------------|--------------|---------------------------|----------------|------------|----------------------|-----------------|------------------------|
| SL3C4CLGH | 61 | 6,000K | 4,466 | 73 | B1U2G1 | 16 | 0.60 | 18.4 x 14.7 x 4.8 |
| SL3C4HLGH | 121 | 6,000K | 8,985 | 74 | B2U3G2 | 25 | 0.87 | 26.5 x 14.7 x 4.8 |
| SL3C4RLGH | 182 | 6,000k | 13,471 | 74 | B3U3G3 | 34 | 1.13 | 34.7 x 14.7 x 4.8 |
| *SL3N4CLGH | 61 | 4,300K | 4,214 | 69 | B1U2G1 | 16 | 0.60 | 18.4 x 14.7 x 4.8 |
| *SL3N4HLGH | 121 | 4,300K | 8,428 | 70 | B2U3G2 | 25 | 0.87 | 26.5 x 14.7 x 4.8 |
| *SL3N4RLGH | 182 | 4,300K | 12,615 | 69 | B3U3G3 | 34 | 1.13 | 34.7 x 14.7 x 4.8 |

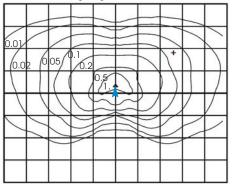
^{*}Lumen values for neutral white part numbers based on preliminary IES files. LM-79 pending.

Type III (61 Watt Cool White) - Light Measurement Data

LM-79 Certified

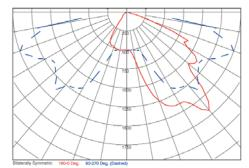
Iso-Illuminance Chart (fc)

Example shown: 25 ft Mounting Height



| Mounting Height | Multiplier |
|--------------------|------------|
| 10 | 6.250 |
| 15 | 2.778 |
| 20 | 1.563 |
| 25 | 1.000 |
| 30 | 0.694 |
| 35 | 0.510 |
| 40 | 0.319 |
| 45 | 0.309 |
| 50 | 0.250 |

Intensity Distribution Curve (cd)



ETL Intertek certified test performed to IES LM-79-08 standards

Spacing of each box is equal to mounting height in feet.

Ex: 40ft mounting height = each box is 40ft, 30ft mounting height = each box is 30ft

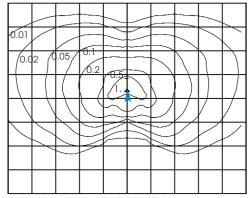
- Location of streetlight

Type III (121 Watt Cool White) - Light Measurement Data

LM-79 Certified

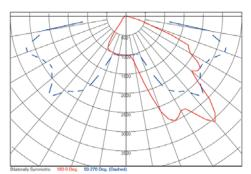
Iso-Illuminance Chart (fc)

Example shown: 35 ft Mounting Height



| Mounting Height | Multiplier |
|--------------------|------------|
| 10 | 12.250 |
| 15 | 5.444 |
| 20 | 3.063 |
| 25 | 1.960 |
| 30 | 1.361 |
| 35 | 1.000 |
| 40 | 0.766 |
| 45 | 0.605 |
| 50 | 0.490 |

Intensity Distribution Curve (cd)



ETL Intertek certified test performed to IES LM-79-08 standards

Spacing of each box is equal to mounting height in feet.

Ex: 40ft mounting height = each box is 40ft, 30ft mounting height = each box is 30ft

- Location of streetlight

Type III (182 Watt Cool White) - Light Measurement Data

LM-79 Certified

10

1.5

20 25

30

35

40

45

Mounting Multiplier Height

12.250

5.444

3.063

1.960

1.361

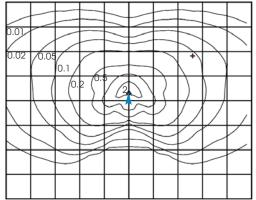
1.000

0.766

0.605 0.490

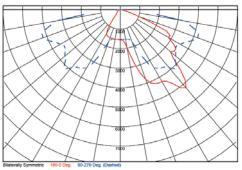
Iso-Illuminance Chart (fc)

Example shown: 35 ft Mounting Height



| | | | | | | | | | | | _ |
|---------------|----------|----------|--------|--------|----------|-----------|---------|---------|------|--------|------|
| Spacing of e | ach bo | ox is ec | ual to | mounti | ng heig | ght in fe | et. | | | | |
| Ex: 40ft mour | nting h | eight = | each | box is | 40ft, 30 | ft mou | nting h | eight = | each | box is | 30ft |
| Location | of stree | etlight | | | | | | | | | |

Intensity Distribution Curve (cd)



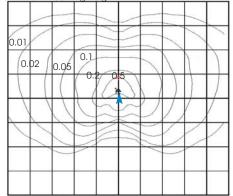
ETL Intertek certified test performed to IES LM-79-08 standards

Type III (61 Watt Neutral White) - Light Measurement Data

Preliminary Measurements

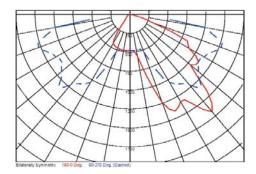
Iso-Illuminance Chart (fc)

Example shown: 25 ft Mounting Height



| Mounting Height | Multiplier |
|--------------------|------------|
| 10 | 6.250 |
| 15 | 2.778 |
| 20 | 1.563 |
| 25 | 1.000 |
| 30 | 0.694 |
| 35 | 0.510 |
| 40 | 0.319 |
| 45 | 0.309 |
| 50 | 0.250 |

Intensity Distribution Curve (cd)



Spacing of each box is equal to mounting height in feet.

Ex: 40ft mounting height = each box is 40ft, 30ft mounting height = each box is 30ft

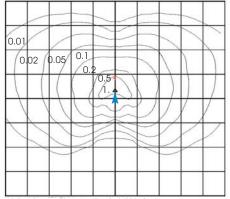
- Location of streetlight

Type III (121 Watt Neutral White) - Light Measurement Data

Preliminary Measurements

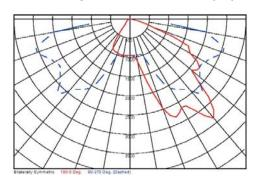
Iso-Illuminance Chart (fc)

Example shown: 35 ft Mounting Height



| Mounting Height | Multiplier |
|--------------------|------------|
| 10 | 12.250 |
| 15 | 5.444 |
| 20 | 3.063 |
| 25 | 1.960 |
| 30 | 1.361 |
| 35 | 1.000 |
| 40 | 0.766 |
| 45 | 0.605 |
| 50 | 0.490 |

Intensity Distribution Curve (cd)



Spacing of each box is equal to mounting height in feet.

Ex: 40ft mounting height = each box is 40ft, 30ft mounting height = each box is 30ft

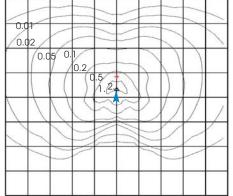
- Location of streetlight

Type III (182 Watt Neutral White) - Light Measurement Data

Preliminary Measurements

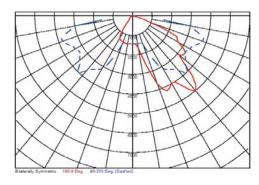
Iso-Illuminance Chart (fc)

Example shown: 35 ft Mounting Height



| Mounting Height | Multiplier |
|--------------------|------------|
| 10 | 12.250 |
| 15 | 5.444 |
| 20 | 3.063 |
| 25 | 1.960 |
| 30 | 1.361 |
| 35 | 1.000 |
| 40 | 0.766 |
| 45 | 0.605 |
| 50 | 0.490 |

Intensity Distribution Curve (cd)



Spacing of each box is equal to mounting height in feet. Ex: 40ft mounting height = each box is 40ft, 30ft mounting height = each box is 30ft

- Location of streetlight

Dialight reserves the right to make changes at any time in order to supply the best product possible.

The most current version of this document will always be available at:

www.dialight.com/Assets/Brochures_And_Catalogs/Illumination/MDTFSL3X001.pdf